Riversid FURNITURE

info@riverside-furniture.com email:

Harper Dining Room Assembly Instructions

Page 1 of 2

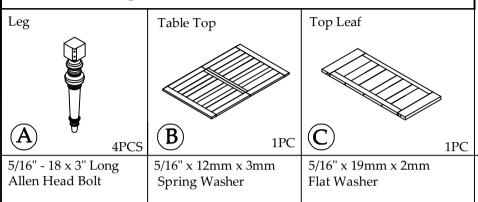
Made in Viet Nam

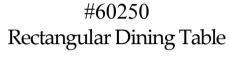
Warning

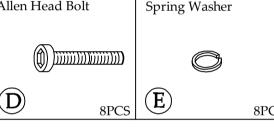
- Be sure to check all packing material carefully for small parts, which may have come

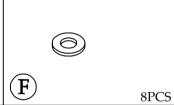
loose inside the carton during shipment.
- To prevent possible scratches and damage, this furniture MUST BE ASSEMBLED BY TWO PEOPLE on a soft surface such as a blanket or carpet.

Components and Hardware List



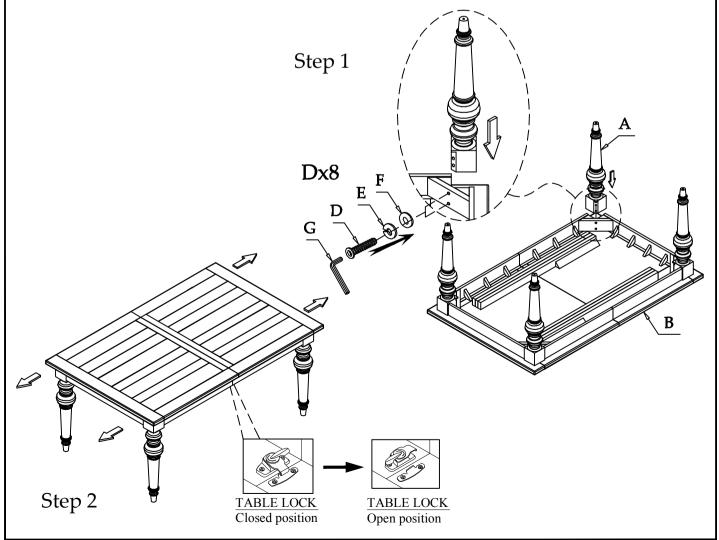








5mm Allen Key



Riverside

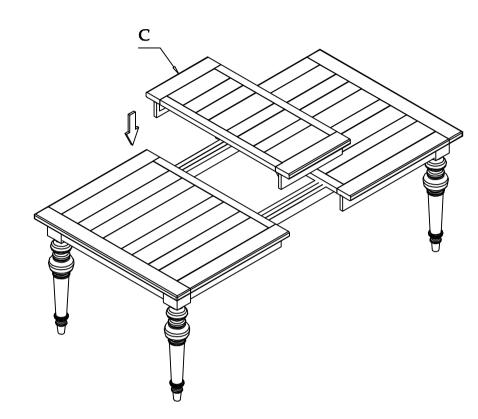
email: info@riverside-furniture.com

Harper Dining Room Assembly Instructions Page 2 of 2

Made in Viet Nam

#60250 Rectangular Dining Table

Step 3



Step 4

